TELKOMNIKA, Vol. 11, No. 9, September 2013, pp. 5502~5508

ISSN: 2302-4046

5502

Research on Relay-Assisted Cellular System Coordination Mechanism Based on Energy-Efficient

Xue Jianbin, Zhao Yanqin*, Qin Lijing, Liang Bo

School of Computer and Comunication, Lanzhou University of Technology, No.287, Langongping Road, Lanzhou, China

Corresponding author, e-mail: e-mail:xue_jabn@hotmail.com, zhaoyanqin1987@163.com, qlj19890108@163.com, 645397543@qq.com

Abstract

Multi-user and multi-business lead to dense deployment relay stations in the relay-assisted cellular system. When active relay stations exceed actual needs, decreasing the network energy efficiency has direct correlation with web users, business, distribution and other parameters. In the case that satisfying requirements of service quality, such as delay and rate are satisfied, this paper mainly research on how to dynamically adjust the activation time and the number of relay stations according to the location of relay stations in the networks. In the meantime, we research on improving the efficiency of system energy and resource matching through the data forwarding of relay stations which have been activated.

Keywords: energy efficiency, relay-assisted, relay station sleep, relay stations collaboration, mode conversion

Copyright © 2013 Universitas Ahmad Dahlan. All rights reserved.

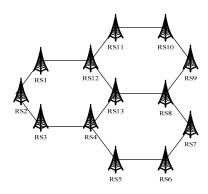
1. Introduction

In recent years, multi-protocol, multi-carrier, multi-user, and multi-business are characteristics of the rapid growth of cellular networks, and with the growing diversity of business needs, improving the energy efficiency of the cellular networks has become a critical issue. For cellular networks, Base Stations (BS_s) altogether contribute between 60% to 70% energy consumption of the overall networks [1], it is an important issue to improve the energy efficiency of BS_s. However, the spatial and temporal distribution of traffic exhibit a growing dynamic characteristics in the green cellular networks, therefore, improving the energy efficiency of the networks based on flexible coverage will become a hot issue in the research. For multi-user and multi-traffic, some studies have been made in improving the energy efficiency of cellular networks. The reference [2] expounded the meaning of energy saving and expounded the meaning of energy saving by combining low-carbon economy and development demand of power industry. Niu Zhisheng who is a professor at Tsinghua University [3] proposed the concept of cell zooming for energy-efficient green cellular networks, and presented some key technologies to realize cell zooming, such as physical adjustment (including the regulation of transmission power, height and angle of antenna), BS_s sleep, BS_s collaboration and Relay Stations (RS_s) etc. The BS_s collaboration technology and RS_s technology lead to lower transmit power to meet business needs. In fact, for the point-to-point communications to meet business needs, using minimal power transmission is the most energy-efficient delivery. For example, the reference [4] explored an energy efficient routing protocol with a mobile sink based on the shortest path data transmission mode and calculated the coordinate value of each node in the wireless sensor network according to the position of the sink node and the common nodes' ID in the network. Therefore, in the premise of priority of energy efficiency as the principle, Niu Zhisheng, and Zhou Sheng who is a postdoctoral scholar in Electronic Engineering Department at Tsinghua University [5] proposed to improve the energy efficiency of networks through the cell cooperation mechanism. Prior to this, in order to reduce inter-cell interference in the multiple antenna cellular system, Lei Jun, Shi Mingjun [6] proposed the scheduling algorithm for multiple cooperative opportunity based on interference-limited two-cell model. For the interference problem in the downlink of the multi-cell distributed antenna system, Shi Dan, and Zhu Jinkang who is a professor at China University of Science and Technology [7] proposed combination of BS_s collaborative communication and distributed antenna technology to ensure the fairness of the user spectrum efficiency by optimizing the user spectral efficiency. Meanwhile C. Raman [8, Cao Dongxu [9], and Wang Xiaolei [10] proposed to improve energy efficiency of BS_s by using RS_s with low power. In fact, the traditional RS_s nodes selection is devoted to improve the performance of cell edge users, usually with the maximum power transmission, which overlooked the constraints and optimization of energy efficiency. However, in terms of energy consumption, Cui Shuguang and A. J. Goldsmith who are professors at Stanford University [11] pointed out that we should consider circuit power consumption of RS_s . Because the network traffic has significant fluctuations in time domain and space domain, H. Kim and G. de Veciana [12] also pointed out that network energy resource can't be fully utilized. The system will consume a large amount of circuit power if RS_s always maintain the active state in the low business period. In order to minimize the overall energy consumption of the networks, we can adopt the RS_s dormancy mechanism [13]. However, the current RS_s dormancy mechanism only consider that RS_s can independently switch to sleep mode, without considering the dormancy coordination between RS_s .

In this paper, we adopt the collaboration between the adjacent RS_s to improve the dormancy control of RS_s according to the characteristics of relay-assisted cellular system, such as multi-user, multi-traffic, etc., so that RS_s with lower transmit power can meet the requirements of service—quality such as delay and rate, in the case, system energy efficiency is fully embodied in energy saving. Because the traffic load capacity and the number of carriers of each RS are limited, so whether the RS entered the sleep state is not only concerned with its own load and carriers, but also has a direct correlation with the load and the carriers of the adjacent RS_s . While previous studies also mentioned that frequent mode conversion also affect the energy consumption of the networks, so the mode conversion must also be a important fact which should be considered.

2. Research Method

System model in this article is a downlink relay-assisted cellular system with multi-user, multi-traffic, multi-carrier and multi-protocol, as shown in Figure 1, N RS_s with the same technology (for example, frequency reuse) are deployed in the adjacent cell boundary, these RS_s form a set, represented by $R = \{1, 2, ..., N\}$.



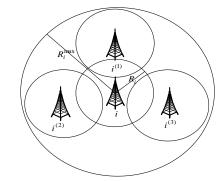


Figure 1. Deployment of the RS_s in the Relayassisted Cellular System

Figure 2. Coverage Schematic Diagram of the $\ensuremath{\mathsf{RS}}_i$

The maximum coverage of each RS_i is the region of its ability to meet the user delay, and data rate requirements, and compared with the other RS_s , the region with the shortest user delay and highest data rate is called a zone i. As shown in Figure 2, the coverage radius of RS_i is R_i , the maximum coverage radius of RS_i is R_i^{max} , which means that the coverage of each RS_i can be extended to the adjacent regions. Assuming that the mutual interference between cells has been improved through some multiplexing and interference processing technique, when a number of RS_s has gone into sleep mode, the adjacent active RS_s can provide the corresponding

5504 ■ ISSN: 2302-4046

delay and rate to users within the sleep region to meet the needs of users. Assuming the adjacent RS_s of RS_i are expressed as $RS_i^n = \{i^{(1)}, i^{(2)}, ..., i^{(m)}\}$, m indicates the number of adjacent RS_s , then RS_s in the set $RS_i^{n'} = \{i, i^{(1)}, i^{(2)}, ..., i^{(m)}\}$ can meet the requirements of users in the zone i, such as delay and rate etc.

At moment t, users with strength $\lambda_i(t)$ for a Poisson process arrive zone i.Assuming users in the same area are uniformly distributed, users in different areas are non-uniformly distributed, according to the knowledge of probability theory to estimate the average arrival rate, i.e.

$$\bar{\lambda} \quad (t) = \frac{1}{N} \sum_{i=1}^{N} \lambda_i (t)$$
 (1)

Assuming that bandwidth resources of each active RS_i are limited, i.e., the total bandwidth is B_i , rate requirements γ_j of the user j is a constant. When the user j is associated with RS_i , and the spectral efficiency is w_{ij} , then bandwidth is required by the user j:

$$b_{ij} = \frac{r_j}{w_{ij}} \tag{2}$$

Because traffic load in both time domain and space domain have significant fluctuations, for the new arrival users, each active RS_i will retain a part of the bandwidth to meet the requirements of service quality, the proportion of bandwidth reserved in RS_i as β_i , where $\beta_i \in [0,1]$. The user will be blocked if RS_i can't assign enough bandwidth for a newly arrived user k.

The user arrives rate $\lambda_i(t)$ is a cycle for T periodic function, as shown in Figure 3, the cycle T is divided into ϵ time slots, each time slot is expressed as Δt^{α} , $\alpha = 1, 2, ..., \epsilon$. The number of users Reached during a time slot Δt^{α} is:

$$M_{\Delta t} = \int_{t^{\alpha}}^{t^{\alpha} + \Delta t^{\alpha}} \sum_{i=1}^{N} \lambda_{i}(t) dt$$
 (3)

3. Results and Analysis

3.1. Problem Formulation

Assuming each RS_i works in two modes: the energy consumption P_a for active mode and energy consumption P_s for sleep mode.

In each time slot Δt^{α} , $\alpha = 1, 2, ..., \epsilon$, the pattern of RS_i is fixed, the mode flag bit is represented by ϑ_i^{α} , i.e.

$$\mathcal{G}_{i}^{\alpha} = \begin{cases} 1, & RS_{i} & is & activated \\ 0, & otherwise \end{cases}$$
 (4)

At each instant t^{α} , $\alpha = 0,1,2,...$, ϵ , RS_i decide whether to convert the model according to control flag bit, the control flag bit is represented by υ_i^{α} , i.e.

$$\upsilon_{i}^{\alpha} = \begin{cases} 1, RS_{i} & switch & the & work & mod e \\ 0, & otherwise \end{cases}$$
 (5)

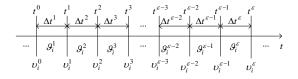


Figure 3. The Mode/Control Flag Bit of Change Over Time

If the current mode flag bit of RS_i is ϑ_i^{α} , and the current control flag bit of RS_i is υ_i^{α} , then the mode flag bit of the next time slot is:

$$\theta_i^{\alpha+1} = \sqrt{(\theta_i^{\alpha} - v_i^{\alpha})^2}$$
 (6)

As mentioned above, if the system is unable to provide enough bandwidth for the newly arriving user k, the user will be prevented and the system will be jammed, so the system blocking probability is:

$$p_{b} = \sum_{i=1}^{N} p_{r} \left(\bigcap_{\substack{i \in R, \beta_{i}=1 \\ b_{ik} < \infty}} (b_{ik} > \beta_{i} B_{i}) \middle| k \in S_{i} \right) p_{r} (k \in S_{i}), \beta_{i} \in [0,1]$$

$$(7)$$

Where S_i represents the area of the zone i,

$$p_{S} = p_{r} \left(\bigcap_{\substack{i \in R, \beta_{i} = 1 \\ b_{ik} < \infty}} (b_{ik} > \beta_{i} B_{i}) | k \in S_{i} \right), \beta_{i} \in [0, 1]$$
(8)

The formula (8) represents the blocking probability of the newly arrived user k in the area S_i . For current cellular networks with multi-user, multi-traffic, multi-carrier and multi-protocol, it is clear that all of RS_s collaboration can get the best sleep scheme, however, considering the parameters of system are more and the degree of the complexity of the program is higher in the actual system, so we can adopt the adjacent RS_s collaboration sleep scheme.

P scan be approximated as follows:

$$p_{S} \approx \tilde{p}_{S} = p_{r} \left(\bigcap_{\substack{h \in RS_{i}^{n} : \beta_{h} = 1 \\ b_{hk} < \infty}} (b_{hk} > \beta_{h} B_{h}) | k \in S_{i} \right), \beta_{h} \in [0,1]$$
 (9)

If the user k in the zone i is in position (x_1, x_2) for blocking probability $v(x_1, x_2)$, then the blocking probability in the zone i is:

$$\tilde{p}_{S} = \iint_{S_{i}} v(x_{1}, x_{2}) dx_{1} dx_{2}$$
 (10)

As pointed out that the arrival process of the users is assumed to be a Poisson distribution, therefore, the M/G/1 queue model can be used to calculate the stay time of a user in system. The user will be blocked if the stay time of a user in the system is longer than the basic delay requirements, so $v(x_1, x_2)$ is:

$$v(x_1, x_2) = \prod_{\substack{h \in R^n \\ \beta_h = 1}} p_h(x_1, x_2)$$
 (11)

Where:

$$p_h(x_1, x_2) = p_r(\frac{1}{\mu_h(SNR(x_1, x_2))} + \frac{\rho_h^2 + \lambda_h^2 \delta_h^2}{2(1 - \rho_h)} \le T_{th})$$
 (12)

In the formula (12), $\mu_h(SNR(x_1,x_2))$ represents service rate of the zone h when the received signal-to-noise is SNR, λ_h represents arrival rate of a user in the zone h, δ_h represents a change of the normalized service rate, ρ_h represents the effective strength of the service, i.e.

5506 ■ ISSN: 2302-4046

$$\rho_h = \frac{\lambda_h}{\mu_h \left(SNR - (x_1, x_2) \right)} \tag{13}$$

Where:

$$SNR \quad (x_1, x_2) = \frac{P_t G_{hk} (x_1, x_2)}{N_0 B_h}$$
 (14)

 P_t represents the transmit power, G_{hk} represents the channel gain when the user k relevant with RS_h , N_0 represents the power spectral density of the Gaussian white noise.

The blocking compensation in zone i is:

$$E_{bc}^{\alpha} = \sum_{h \in R_i^{n}} E_{bh} \times \tilde{p}_{S}, \alpha = 1, 2, ..., \varepsilon$$
 (15)

E_{bh} represents the blocking compensation when blocking is occurred.

The operation energy consumption of RS_s under the two work modes is:

$$E_{oc}^{\alpha} = \int_{t^{\alpha}}^{t^{\alpha} + \Delta t^{\alpha}} \sum_{h \in R_{i}^{n}} \left[\mathcal{G}_{h}^{\alpha} P_{a} + (1 - \mathcal{G}_{h}^{\alpha}) P_{s} \right] dt, \alpha = 1, 2, ..., \varepsilon$$
 (16)

The energy consumption of RS_s mode conversion is:

$$E_{sc}^{\alpha} = \sum_{h \in R_{s}^{n}} E_{sh} \upsilon_{h}^{\alpha}, \alpha = 1, 2, ..., \varepsilon$$
 (17)

 E_{sh} represents the energy consumption of RS_h which switch between the active state and the hibernation.

In summary, the energy consumption of the system at each stage is:

$$E_{c}^{\alpha} = E_{\alpha c}^{\alpha} + E_{c}^{\alpha} + E_{bc}^{\alpha}, \alpha = 1, 2, ..., \varepsilon$$
 (18)

Then the total energy consumption of the system at all stages is:

$$E_{con} = \sum_{\alpha=1}^{\varepsilon} E_{c}^{\alpha} = \sum_{\alpha=1}^{\varepsilon} (E_{oc}^{\alpha} + E_{sc}^{\alpha} + E_{bc}^{\alpha})$$
 (19)

In general, we are more concerned about minimizing energy consumption and minimizing the blocking probability. The energy savings will also be more if there are more RS_s worked in the sleep mode, however, this will result in a larger blocking probability.

Assuming the given initial state of the system is ϑ^0 , so the minimum of total energy consumption is:

$$\min_{(\upsilon^{-1}, \dots, -\upsilon^{-\varepsilon})} E_{con}$$

$$s.t. p_b \le p_{th}$$

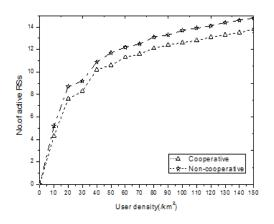
$$\tilde{p}_s \le p_{th}$$
(20)

3.2. Simulation Analysis

We only consider the path loss between the RS and the user, i.e., $PL_{dB}(d) = \theta log_{10}d$ (θ is attenuation coefficient, d is the distance between the RS and the user), and setting $R_i = 100 m$, $R_i^{max} = 200 m$, the power that RS works in the active state is $P_a = 10 w$, the power of sleep state is negligible, the static energy consumption of each RS is a random variable from 200w to 250w.

The available bandwidth is $B_j=5 MHZ$, the power density of the Gaussian white noise is $N_0=-174 dBm/Hz$. The average stay time of the user in system is $T_{th}=1 min$, the user rate requirement is $\gamma_i=122 kbps$, the threshold of blocking probability is $p_{th}=10^{-1}$. Setting the parameters of the RS , i.e., $\beta_j=\beta$, then to calculate the average power consumption by adjusting the value of β .When β is increasing, the RS will reserve more bandwidth for the newly arrived users, this requires that more RS_s work in the active state, and system will get a smaller blocking probability.

Figure 4 shows the correspondence relationship between the user density and the average number of deployed RS_s . From the figure 4,in case that it could satisfy the requirement of customer service quality, because the collaboration between the RS_s can extend the coverage of each RS_s , we can see that the number of deployed RS_s in collaborative approaches is less than non-collaboration approaches.



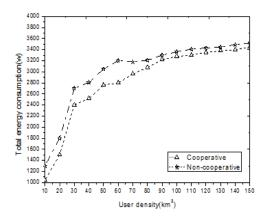


Figure 4. The Average Number of deployed ${
m RS}_s$ Versus User Density

Figure 5. Energy Consumption Performance Versus User Density

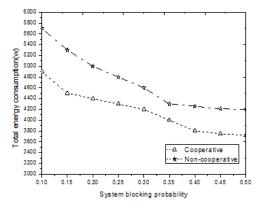


Figure 6. Energy Consumption Performance Versus System Blocking Probability

From Figure 4 and Figure 5, we can know that reducing the energy consumption of the network has direct relationship with parameters, such as users, traffic and distribution. As collaborative approach reduced the number of deployed RS_s , so the energy efficiency of the system in the collaborative mode is higher than the non-collaborative manner, and with the increase of parameters such as user density and traffic, what's more, the number of active RS_s also shows ascendant trend. The static energy consumption and the dynamic energy consumption of the system are increasing state when the number of active RS_s is increasing.

5508 ■ ISSN: 2302-4046

In Figure 6, it is analyzed that the energy consumption of the system versus the blocking probability. From Figure 6, we can see that collaborative approach has more advantages than non-collaborative approach. The lower blocking probability will reduce the blocking compensation, while the static energy consumption of RS_s in the active state is the main event for the system. The system will consume more energy if it get a smaller blocking probability and activate more RS_s , so with the increasing of the blocking probability, the whole curve shows a downward trend.

4. Conclusion

This paper points out that RS_s should go into sleep mode to save energy when we consider the circuit power consumption of active RS_s in the relay-assisted cellular system. Meanwhile, we only take into account RS_s independently switching to sleep mode before breaking it, we can realize the controlling of a sleep mode by RS_s collaboration with the adjacent ones at the same time. The frequent mode transformation will not only interrupt the user service, but will also affect the service life of equipments. Therefore, this article also considers the energy consumption of transform model. Through analyze the performance of the algorithm and simulation, the results show that the energy efficiency in the collaboration mode system is higher than in collaborative mode of energy efficiency.

Acknowledgment

This work was supported by project 61062002 of the National Science Foundation of China.

References

- [1] MA Marsan, L Chiaraviglio, D Ciullo, M Meo. *Optimal energy saving in cellular access Networks*. Proc. IEEE ICC'09, 2009.
- [2] Song Xiao-hua, Chen Ling-qing, Zu Pi-e, Mu Lan. The Study of Comprehensive Evaluation of Power Industry Energy Saving and Emission Reduction Based on the Improved Osculating Value Method. *TELKOMNIKA*. 2013; 11(4): 2174-2180.
- [3] Z Niu, Y Wu, J Gong, Z Yang. Cell zooming for cost-efficient green cellular networks. *IEEE Commun. Mag.* 2010; 48(11): 74-79.
- [4] Ming Chen, Xumin Xu, Shaohui Zhang, Guofu Feng. Energy Efficient Routing Protocol in Mobile-Sink Wireless Sensor Networks. *TELKOMNIKA*. 2012; 10(8): 2056-2062.
- [5] Z Niu, S Zhou, Y Hua, Q Zhang, D Cao. Energy-aware network planning for wireless cellular system with inter-cell cooperation. *IEEE Trans.Wireless Commun.* 2012; 11(4): 1412-1423.
- [6] J Lei, M Shi, M Zhao, Y Li, Y Yao. Cooperative Opportunistic Scheduling for Base Stations in Multiple Antenna Cellular Systems. Journal of Beijing University of Posts and Telecommunications. 2009; 32(4): 30-34.
- [7] D Shi, J Zhu. Spectrumefficiency of coordinating distributed antenna cellular systems. *Journal of University of Science and Technology of China*. 2009; 39(5): 479-483.
- [8] C Raman, GJ Foschini, RA Valenzuela, RD Yates, NB Mandayam. Power savings from half-duplex relaying in downlink cellular systems. Proc. 47th Annual Allerton Conference, Allerton House, UIUC, Illinois. 2009: 2.
- [9] D Cao, S Zhou, C Zhang, Z Niu. Energy saving performance comparison of coordinated multi-point transmission and wireless relaying. *IEEE Globecom*. Miami. FL. 2010.
- [10] X Wang, Y Bao, X Liu, Z Niu. On the design of relay caching in cellular networks for energy efficiency. IEEE INF. 2011 Workshop on Green Communications and Networking. 2011; 259-264.
- [11] S Cui, AJ Goldsmith, A Bahai. Energy-constrained Modulation Optimization for Coded Systems. *IEEE Trans. Wireless Commun.* 2005; 4(5): 2349-2360.
- [12] H Kim, G de Veciana. Leveraging dynamic spare capacity in wireless systems to conserve mobile terminals energy. *IEEE/ACM Transactions on Networking*. 2010; 18(3): 802-815.
- [13] S Zhou, Andrea J Goldsmith, Z Niu. On optimal relay placement and sleep control to improve energy efficiency in cellular networks. *IEEE ICC*. 2011.